

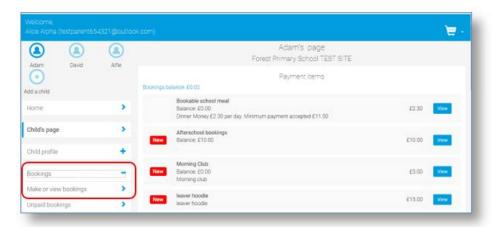
## How to make meal bookings

As Banwell Primary is now making use of the ParentPay meal booking service, you will now need to book your child's meals in advance of the session.

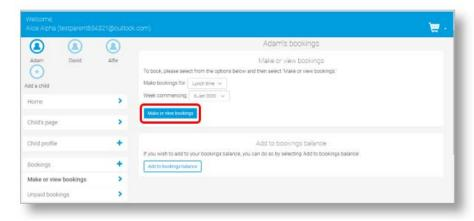
To make your meal selections please follow the simple instructions below. Firstly, select the child you wish to book for. The bookings option will be available in the left side menu (or in the menu drop down if using a mobile device).

## Making bookings:

- 1. Go to www.parentpay.com and log in
- 2. Select the child to make bookings for
- 3. Select Bookings > Make or view bookings



- 4. Select the time of day that you wish to make a booking for (lunch time)
- 5. Select the week to view
- 6. Select Make or view bookings

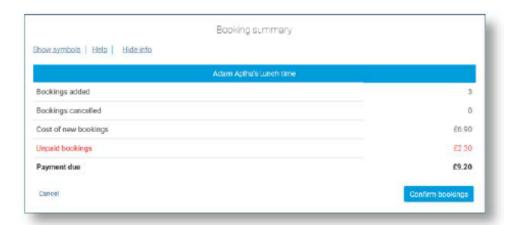




7. You will then be presented with a booking screen. Book a meal by selecting from the menu choices shown



- 8. Make the required bookings
- 9. A summary will be displayed at the bottom of the page with any previous unpaid bookings shown in red



WARNING: Any bookings must be confirmed and (if required) paid for within 2 hours of selecting them. Failure to do so will result in the bookings being automatically cancelled. If your child is in receipt of Free School Meals you will not be charged and no payment will be taken, but you must confirm your booking.



10. Review the booking summary, and select **Confirm booking.**11. Any credit in your Parent Account will be used to pay for the meals. Any remaining cost can be paid by Bank Transfer (if enabled), Visa Checkout or Other payment method

